ZANEEN_®

_

ETEREA PORTABLE

E9B151-

base number	Color	Finish
	Temperature	Options

1. To build a product code in our configurator select the specify button on the base model # product page

2. To build a manual product code on this datasheet choose from the options listed below in blue font and add the suffix to the base model #

GENERAL

Series: Eterea	
Brand: Platek	
Division: Exterior	
Mounting Type: Portable	
Mounting Location: Floor	
Subcategory: Floor	
PHYSICAL	
Shape: Rectangle	
Length (mm): 216	
Length (in): $8\frac{1}{2}$	
Width (mm): 216	
Width (in): 8 ½	
Height (mm): 455	
Height (in): 17 ¹⁵ / ₁₆	
Light Distribution: Direct	
Weight (kg): 6.3	
Weight (lbs): 13.8	
Diffuser: White Tempered Glass	
Fixture Finish: WHI / ANT / COR	
Holder Finish: Chrome	
Fixture Material: Stainless Steel	
Cable Details: Supplied with one power supply cable 5m in length	
Upon Request: Bolt Down	

ELECTRICAL

Lamp Type: LED	
Input Wattage (W): 17.5	
Total Output Wattage (W): 16.5	
Dimming: Non-Dimmable	
Input Voltage (V): 120	

LED

Color Temperature (°K): 3000 / 4000	
Max. Delivered Lumen (lm): 735 / 765	
Nominal Lumen (lm): 1550 / 1612	
CRI: >80 CRI	
Lamp Life (hrs): 60000	

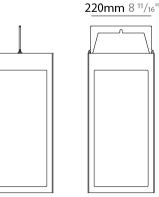
OPTICAL Optic°: 114

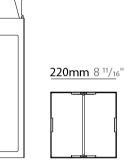
RATINGS AND CERTIFICATIONS

Certified By: Certified for North American Standards
IP rating: IP65
IK Rating: IK08
Bug Rating: B0 U0 G0
Upon Request: Higher Maximum Ambient Temperature

PROJECT			
ТҮРЕ			
SPECIFIER			
QUANTITY			
DATE			









Ε

3 9/16" 90mm

455mm 17^{15/16"}

Zaneen Group Inc. © 2024, T 1800-388-3382, F 416-247-9319, www.zaneen.com

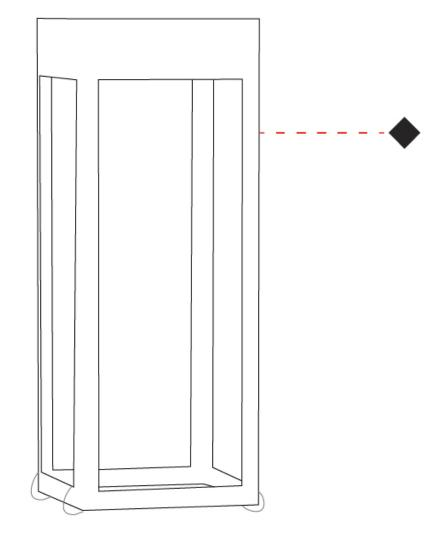
Available for International specifications by adding 'INT' at the end of the existing Model #. For assistance on 'custom' specifications, contact zteam@zaneen.com.



ETEREA PORTABLE

E9B151-

PROJECT



Zaneen Group Inc. © 2024, T 1800-388-3382, F 416-247-9319, www.zaneen.com

Available for International specifications by adding 'INT' at the end of the existing Model #. For assistance on 'custom' specifications, contact zteam@zaneen.com.

Ε

ZANEEN_®

ETEREA SURFACE

E9W609-

base number	Color	Finish
	Temperature	Options

_

1. To build a product code in our configurator select the specify button on the base model # product page

2. To build a manual product code on this datasheet choose from the options listed below in blue font and add the suffix to the base model #

GENERAL

Brand: PlatekDivision: ExteriorMounting Type: SurfaceMounting Location: WallSubcategory: Wall EffectPHYSICALShape: RectangleLength (mm): 216Width (mm): 216Width (in): 8 $\frac{1}{2}$ Height (mm): 455Height (in): 17 $\frac{15}{15}$ Light Distribution: DirectWeight (kg): 6.1Weight (lbs): 13.4Diffuser: White Tempered Glass
Mounting Type: SurfaceMounting Location: WallSubcategory: Wall EffectPHYSICALShape: RectangleLength (mm): 216Length (in): $8\frac{1}{2}$ Width (mm): 216Width (in): $8\frac{1}{2}$ Height (in): $17\frac{15}{16}$ Height (in): $17\frac{15}{16}$ Light Distribution: DirectWeight (kg): 6.1 Weight (lbs): 13.4
Mounting Location: WallSubcategory: Wall EffectPHYSICALShape: RectangleLength (mm): 216Width (mm): 216Width (in): 8 $\frac{1}{2}$ Height (mm): 455Height (in): 17 $\frac{15}{16}$ Light Distribution: DirectWeight (kg): 6.1Weight (lbs): 13.4
Subcategory: Wall EffectPHYSICALShape: RectangleLength (mm): 216Length (in): 8 $\frac{1}{2}$ Width (mm): 216Width (in): 8 $\frac{1}{2}$ Height (mm): 455Height (in): 17 $\frac{15}{16}$ Light Distribution: DirectWeight (kg): 6.1Weight (lbs): 13.4
PHYSICAL Shape: Rectangle Length (mm): 216 Length (in): 8 $\frac{1}{2}$ Width (mm): 216 Width (in): 8 $\frac{1}{2}$ Height (mm): 455 Height (in): 17 $\frac{15}{16}$ Light Distribution: Direct Weight (kg): 6.1 Weight (lbs): 13.4
Shape: Rectangle Length (mm): 216 Length (in): $8\frac{1}{2}$ Width (mm): 216 Width (in): $8\frac{1}{2}$ Height (mm): 455 Height (in): $17\frac{15}{16}$ Light Distribution: Direct Weight (kg): 6.1 Weight (lbs): 13.4
Length (mm): 216 Length (in): $8\frac{1}{2}$ Width (mm): 216 Width (in): $8\frac{1}{2}$ Height (mm): 455 Height (in): $17\frac{15}{16}$ Light Distribution: Direct Weight (kg): 6.1 Weight (lbs): 13.4
Length (in): $8\frac{1}{2}$ Width (mm): 216Width (in): $8\frac{1}{2}$ Height (mm): 455Height (in): $17\frac{15}{16}$ Light Distribution: DirectWeight (kg): 6.1Weight (lbs): 13.4
Width (mm): 216Width (in): $8\frac{1}{2}$ Height (mm): 455Height (in): $17\frac{15}{16}$ Light Distribution: DirectWeight (kg): 6.1Weight (lbs): 13.4
Width (in): 8 $\frac{1}{2}$ Height (mm): 455 Height (in): 17 $\frac{1}{1_{16}}$ Light Distribution: Direct Weight (kg): 6.1 Weight (lbs): 13.4
Height (mm): 455Height (in): 17 $\frac{15}{1_{16}}$ Light Distribution: DirectWeight (kg): 6.1Weight (lbs): 13.4
Height (in): 17 ¹⁵ / ₁₆ Light Distribution: Direct Weight (kg): 6.1 Weight (lbs): 13.4
Light Distribution: Direct Weight (kg): 6.1 Weight (lbs): 13.4
Weight (kg): 6.1 Weight (lbs): 13.4
Weight (lbs): 13.4
Diffuser: White Tempered Glass
Fixture Finish: WHI / ANT / COR
Holder Finish: Chrome
Fixture Material: Stainless Steel
Cable Details: Supplied with one power supply cable 5m in length

ELECTRICAL

Lamp Type: LED
Input Wattage (W): 17.5
Total Output Wattage (W): 16.5
Dimming: Electronic Low Voltage Dimming to 20%
Input Voltage (V): 120

LED

Colo	or I	emp	perature	(°K): 3	30	00	/ 4	1000	

Max. Delivered Lumen (lm): 735 / 765	
Nominal Lumen (lm): 1550 / 1610	
CRI: >80 CRI	
Lamp Life (hrs): 60000	

OPTICAL

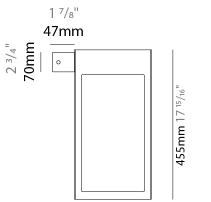
Optic°: 114
Beam Angle: Wide

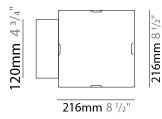
RATINGS AND CERTIFICATIONS

Certified By: Certified for North American Standards
IP rating: IP65
IK Rating: IK08
Bug Rating: B0 U0 G0
Upon Request: Higher Maximum Ambient Temperature

PROJECT			
TYPE			
SPECIFIER			
QUANTITY			
DATE			







Е

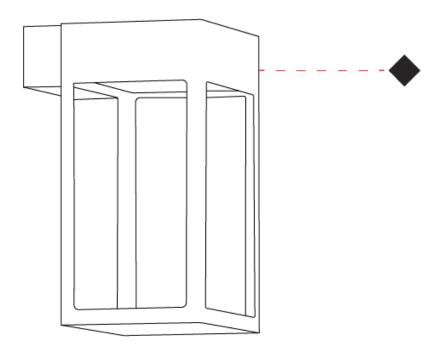
Available for International specifications by adding 'INT' at the end of the existing Model #. For assistance on 'custom' specifications, contact zteam@zaneen.com.



ETEREA SURFACE

E9W609-

PROJECT			
ТҮРЕ			
SPECIFIER			
QUANTITY			
DATE			





Available for International specifications by adding 'INT' at the end of the existing Model #. For assistance on 'custom' specifications, contact zteam@zaneen.com.




ETEREA

Fixture Finish



Anthracite - ANT



Holder Finish

Digital: Not all screens are calibrated the same, and therefore, colors will appear differently between screens. Physical: When texture is involved, there will be variations in color, character and tone within a product series and between product families.

Zaneen Group Inc. © 2024, T 1800-388-3382, F 416-247-9319, www.zaneen.com

Available for International specifications by adding 'INT' at the end of the existing Model #. For assistance on 'custom' specifications, contact zteam@zaneen.com.

Ε

ZANEEN.

ETEREA

PROJECT

TYPE

SPECIFIER QUANTITY

DATE

LEGEND

					1
↓_	floor-mounted	¥	pivotable	\circledast	special LED (upon request) RGB, RGBW, tunable, gold+, meat+, art+, fashion+
7	wall and ceiling: recessed and surface mounted	C	rotating	0	warm dim / natural dimming LED
\uparrow	ceiling-mounted and wall-mounted	Œ	illuminate tilted	Ø	rechargeable battery powered
\rightarrow	wall-mounted	T	color of suspension cable	111 1960	fixture with natural vivid LED (upon request)
¥	omni-directional light distribution	÷	length of suspension cable	CRI	color rendering index
	direct light distribution	Δ	reflector degree selection	€К	color temperature
	direct/indirect light distribution	s s	super spot	LM	lumen (luminous flux)
	indirect light distribution	Å	lens	₩.	efficacy (lumens per watt)
	asymmetric light distribution	Ð	lens pack	UGR	Unified Glare Rating (UGR) range from 5-40
	aura light distribution	0	shine ring	318	marine grade (AISI 316 stainless steel)
R	round wall or ceiling cut-out	\odot	integrated shine ring with diffuser	٢	walk on
5	square wall or ceiling cut-out	Ū.	free individual colors 01-29		drive on
c ک	the supplied jig specifies the cutout dimensions	Ċ	individual colors: 00 (free of charge), 01-25 (extra charge)	O SC	Dark Sky Compliance
(] + ,+	minimum distance (meters) lamp - object	۲	luminaire part to be colored (F1)	Ġ	Americans with Disabilities Act (less than 4" off the wall located between 27"-84" from floor)
£	recessed depth		luminaire part to be colored (F2)		lamp protected against explosion
↓	ceiling thickness in mm		luminaire part to be colored (F3)		blown glass using traditional methods by master glass blower
	ceiling thickness selection		luminaire part to be colored (F4)	(ه)	acoustic material
	dimmable DP (phase), DV (0-10V), DD (dali), DS (step-dim)	۲	luminaire part to be colored (F5)		protection class I, protection insulation
	included or excluded LED driver/transformer/ control gear		color of 3-circuit adaptor		protection class II, protection insulation
У	separately switchable	\odot	indirect diffuser		ETL Certified to UL and CSA Standards
シリ	sensor	D	direct diffuser	c (U) us	UL Certified to UL and CSA Standards
	remote control	$\boldsymbol{\Theta}$	ball-proof (upon request)	S .	CSA Certified to UL and CSA Standards
2	available upon request	U	accessory	(\mathbb{Z})	Certified for North American Standards

IP RATING

IP20	protected against ingress of solid bodies greater than 12.5mm (finger)
IP33	protected against ingress of solid bodies greater than 2.5mm protected against sprays of water up to 60 degrees from the vertical (rain)
IP40	protected against ingress of solid bodies greater than 1mm (wire) no protection against the ingress of moisture
IP43	protected against ingress of solid bodies greater than 1mm (wire) protected against sprays of water up to 60 degrees from the vertical (rain)
IP44	protected against ingress of solid bodies greater than 1mm (wire) protected against water splashed from all directions
1954	protected against limited ingress of dust (wet rooms/covered outdoor areas) protected against water splashed from all directions
1965	protected against ingress of dust protected against jets of water
1966	protected against ingress of dust protected against powerful jets of water or heavy seas
IP67	protected against ingress of dust protected against immersion of water between 15cm - 1m for 30 minutes
IP68	protected against ingress of dust protected against immersion of water under pressure for long periods

IK RATING

КО1	protected against 0.14 joules impact (equivalent to 0.25kg mass dropped from 56mm above the surface)
IK02	protected against 0.2 joules impact (equivalent to 0.25kg mass dropped from 80mm above the surface)
КОЗ	protected against 0.35 joules impact (equivalent to 0.25kg mass dropped from 140mm above the surface)
КО4	protected against 0.5 joules impact (equivalent to 0.25kg mass dropped from 200mm above the surface)
КО5	protected against 0.7 joules impact (equivalent to 0.25kg mass dropped from 280mm above the surface)
KOS	protected against 1 joules impact (equivalent to 0.25kg mass dropped from 400mm above the surface)
IK07	protected against 2 joules impact (equivalent to 0.5kg mass dropped from 400mm above the surface)
КОВ	protected against 5 joules impact (equivalent to 1.7kg mass dropped from 300mm above the surface)
1609	protected against 10 joules impact (equivalent to 5.0kg mass dropped from 200mm above the surface)
К10	protected against 20 joules impact (equivalent to 5.0kg mass dropped from 400mm above the surface)

Available for International specifications by adding 'INT' at the end of the existing Model #. For assistance on 'custom' specifications, contact zteam@zaneen.com.